

Class A remote analysis

Features

- Remote control and data transfer through a built-in GSM modem.
- Anti-theft feature SMS notification in the event of position change (built-in GPS receiver).
- Real-time clock synchronized to GPS protocol.
- Remote control of the analyzer via software: **Sonel Analysis** (Wi-Fi and GSM for Windows) or **Sonel Analysis Mobile** (Wi-Fi for Android).

Measured parameters

- Transients up to ±8000 V with max. sampling frequency 10 MHz. Minimal transient time is 650 ns (only PQM-711)
- Voltages L1, L2, L3, N, PE (five measurement inputs) average, minimum, maximum and instant values within the range up to 1000 V, interoperability with voltage transducers.
- Currents L1, L2, L3, N (four measurement inputs) average, minimum, maximum and instant values, current measurement within the range up to 6 kA (depending on applied current clamp), interoperability with current transducers.
- Measurement of control signals up to 3000 Hz.
- Crest factors for current (CFI) and voltage (CFU).
- Frequency within the range of 40 Hz 70 Hz.
- Active power (P), reactive power (Q), distortion power (D), apparent power (S) with identification of the nature of reactive power (capacitive, inductive).
- Calculation of reactive power using the Budeanu method and IEEE 1459 method.
- Active energy (E_p), reactive energy (E_n), apparent energy (E_s).
- Power factor, cosφ, tanφ.
- K factor (transformer overload caused by the harmonics).
- Up to 50th harmonics for voltage and current.
- Interharmonics measured as groups.
- Total Harmonic Distortion (THD) for voltage and current.
- Short-term (PST) and long-term (PLT) flicker (IEC 61000-4-15 class A).
- Unbalance of voltage (IEC 61000-4-30 class A) and current.
- Current events detection including waveforms recording.
- Current and voltage events recording with waveforms (up to 1 s) and RMS_{1/2} graphs with 30 s maximum recording time.
- Current and voltage waveforms recording after each averaging period.



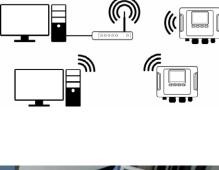
Wide range of mains to analyze

- With rated frequency 50/60 Hz
- With rated voltages: 64/110 V; 110/190 V; 115/200 V; 120/208 V; 127/220 V; 133/230 V; 220/380 V; 230/400 V; 240/415 V; 254/440 V; 265/460 V; 277/480 V; 290/500 V; 400/690 V; 480/830 V (for systems with N conductor)
- Direct current
- Systems:
 - » single-phase
 - » split-phase with common N
 - » three-phase WYE with and without N conductor
 - » three-phase Delta
 - » three-phase 2-element WYE without N conductor (Aron/Blondel)
 - » three-phase 2-element Delta (Aron/Blondel)
 - » with current and voltage transducers

Capabilities

PQM-710 and PQM-711 have a **built-in GPS receiver** ensuring real time clock accuracy and an integrated **GSM modem** that facilitates remote analyzer operation. Furthermore, PQM-711 is also equipped with a **transient recorder** (sampling frequency 10 MHz, voltage range **up to ±8000 V**).

An additional trump card of the analyzers is the built-in **Wi-Fi communication module**, providing a number of advantages: no restrictions on file transfer, no data transfer costs, use of local wireless infrastructure... This gives the user the opportunity to adapt to the conditions prevailing on the site. They can supervise measurements from a convenient location – for example, an area without electromagnetic interference – using a laptop, smartphone or tablet.



Displaying data

PQM-710 and PQM-711 can be operated using a **touch screen computing device** equipped with **Sonel Analysis** software (Windows) or **Sonel Analysis Mobile** app (Android). The user can supervise the measurements and conduct diagnostics while maintaining mobility – he doesn't even have to be near the analyzer. In typical applications, the device plays the role of a remote display and an intermediate storage of measurement data with the functionality of a router. Therefore, the user can also connect to it using a wireless network – for example, to transfer the collected registrations to a desktop computer.



Application

PQM-710 and PQM-711 are widely used in the professional power industry. They provide full 4-quadrant analysis, meeting the needs of energy consumers and producers, such as renewable energy, including photovoltaic and wind farms. They enable forecasting failures in distribution networks. They provide analysis of the load capacity of networks and transformers, as well as recording their current states. In addition, they are powerful investment tools. Thanks to PQM-710 and PQM-711, the user will obtain the necessary data for development of power infrastructure, predict potential problems, and finally – verify the correctness and quality of implementation.

Parameters

Parameter	Measuring range	Max. resolution	Accuracy	
Alternating voltage (TRMS)	0.01000.0 V or 0.0760.0 V*	4 significant digits	±0.1% U _{nom}	
Crest Factor				
Voltage	1.0010.00 (≤1.65 for voltage of 690 V)	0.01	±5%	
Current	1.0010.00 (≤3.6 for I _{nom})	0.01	±5%	
Alternating current (TRMS)	depending on clamp**	4 significant digits	±0.1% I _{nom} (error does not account for clamp error)	
Frequency	40.0070.00 Hz	0.01 Hz	±0.01 Hz	
Active, reactive, apparent and distortion power	depending on configuration (transducers, clamps)	4 significant digits	depending on configuration (transducers, clamps)	
Active, reactive and apparent energy	depending on configuration (transducers, clamps)	4 significant digits	as power error	
cosφ and power factor (PF)	-1.001.00	0.01	±0.03	
tanφ	-10.0010.00	0.01	depends on error of active and reactive power	
Harmonics and interharmonics				
Voltage	DC, 150	as for alternating voltage True RMS	±0.05% U _{nom} for m.v. < 1% U _{nom} ±5% m.v. for m.v. ≥ 1% U _{nom}	
Current	DC, 150	as for alternating current True RMS	±0.15% I _{nom} for m.v. < 3% I _{nom} ±5% m.v. for m.v. ≥ 3% I _{nom}	
THD				
Voltage	0.0100.0%	0.1%	±5%	
Current	(relative to RMS value)	0.1%	±5%	
Active and reactive power of harmonics	depending on configuration (transducers, clamps)	depends on minimum current and voltage values	-	
Angle between current and voltage harmonics	-180.0+180.0°	0.1°	±(n x 1°)	
K-Factor	1.050.0	0.1	±10%	
Flicker index	0.2010.00	0.01	±5%	
Unbalance factor				
Voltage and current	0.020.0%	0.1%	±0.15% (absolute error)	
Measurement of control signals				
Voltage	up to 15% U _{nom} at 5.003000.00 Hz	4 significant digits	unspecified for <1% U _{nom} ±0.15% for 13% U _{nom} ±5% for 315% U _{nom}	
PQM-711 Measurement of transients				
Voltage	±8000 V	4 significant digits	±(5% + 25 V)	

m.v. - measured value

* Depending on analyzer version
* F-1A1, F-2A1, F-3A1 clamp: 0...1500 A AC (5000 A_{pp}) • F-1A, F-2A, F-3A clamp: 0...3000 A AC (10 000 A_{pp}) • F-1A6, F-2A6, F-3A6 clamp: 0...6000 A AC (20 000 A_{pp})
F-2AHD, F-3AHD clamp: 0...1000 A AC (10 000 A_{pp}) • C-5A clamp: 0...1000 A AC/DC (3600 A_{pp}) • C-6A clamp: 0...10 A AC (36 A_{pp}) • C-7A clamp: 0...100 A AC (360 A_{pp})

	R			S.
	C-4A	C-5A	C-6A	C-7A
	WACEGC4A0KR	WACEGC5AOKR	WACEGC6AOKR	WACEGC7AOKR
Rated current	1000 A AC	1000 A AC 1400 A DC	10 A AC	100 A AC
Frequency	30 Hz10 kHz	DC5 kHz	40 Hz10 kHz	40 Hz1 kHz
Max. diameter of measured conductor	52 mm	39 mm	20 mm	24 mm
Minimum accuracy	≤0.5%	≤1.5%	≤1%	0.5%
Battery power	_	\checkmark	_	_
Lead length	2.2 m	2.2 m	2.2 m	3 m
Measurement category	IV 300 V	IV 300 V	IV 300 V	III 300 V
Ingress protection		חו	10	

Ingress protection

IP40













WACEGF2AHDOKR



F-1A1	/	F-1A/	F-1A6

WACEGF1A10KR WACEGF1A0KR



F-2A1 / F-2A / F-2A6

F-3A1 / F-3A / F-3A6 WACEGF3A10KR WACEGF3A0KR

F-3AHD WACEGF3AHDOKR

	WACEGF1A60KR	WACEGF2A60KR	WACEGF3A60KR		
Rated current	1500 / 3000 / 6000 A AC	1500 / 3000 / 6000 A AC	1500 / 3000 / 6000 A AC	3000 A AC	
Frequency		40 Hz10 kHz		10 Hz	.20 kHz
Max. diameter of	380 mm	250 mm	140 mm	290 mm	145 mm
measured conductor	360 11111	230 11111	140 11111	29011111	145 11111
Minimum accuracy		1%		0,	5%
Battery power	_			-	
Lead length	2.5 m			2.5 m	
Measurement category	IV 600 V			IV 600 V	
Ingress protection	IP67			IP65	





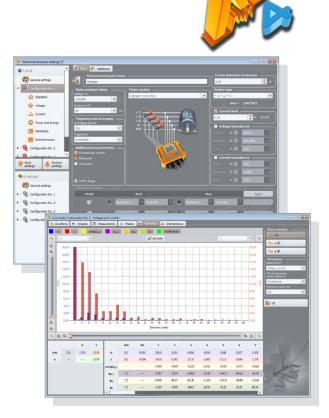
SONEL ANALYSIS

Sonel Analysis software – application delivered as standard accessory, indispensable for working with PQM-series analyzers. Depending on the mating instrument used, the software enables: • analyzer configuration,

- analyzer configuration,
- data reading from logger,
- preview of network parameters in real time (with capability of reading via GSM modem),
- deletion of data in the analyzer,
- data presentation in tables,
- data presentation in charts,
- data analysis and generating reports in compliance with standard EN 50160 (reports) and other user defined reference conditions also for PV micro-installations up to 50 kW, a breakdown for active power states P>0, P<0 and P=0 and taking into account the graphs $Q_1=f(U_1/U_p)$ and $\cos\varphi=f(P/P_p)$,
- · independent support of multiple analyzers,
- analyzer firmware updates.

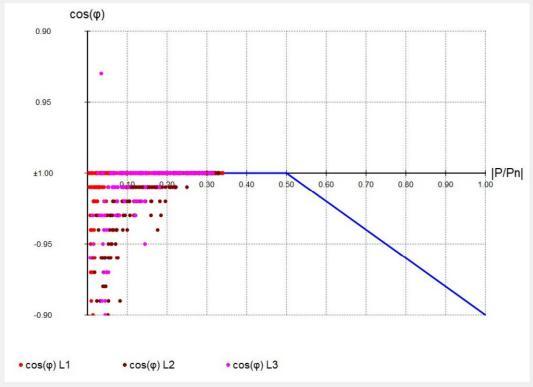
The software enables readout of selected parameters and their visualization in real time. These parameters are measured independently from the registration saved on the memory card. The user can view:

- · charts of voltage and current progression (oscilloscope),
- · charts of voltage and current over time,
- · phasor diagram,
- measurements of multiple parameters,
- harmonics and harmonic powers (estimating the direction of harmonics),
- interharmonics.



REPORT: Micro-installations up to 50 kW	/ (P > 0, power consumption)
GENERAL INFORMATION	
Analyzer:	Type: PQM-702 Version: FW1.50HWc Serial number: AZ0025
Report generated using:	SONEL Analysis 4.6.0 BUILD 111
Measurement time (UTC±00:00):	Start: 2021-12-03 16:00:00.000 Stop: 2021-12-10 16:00:00.000 Time: 1w 0d 0h 0m 0s
Number of parameter's samples averaged for every 5 s: Number of parameter's samples averaged for every 10 min: Number of parameter's samples averaged for every 15 min: Number of parameter's samples averaged for every 2 h: Number of excluded samples:	120,960 1,008 672 84 0 (PLT: 0)
Number of parameter's samples averaged for every 5 s (P > 0, power consumption): Number of parameter's samples averaged for every 10 min (P > 0, power consumption): Number of parameter's samples averaged for every 15 min (P > 0, power consumption): Number of excluded samples (P > 0, power consumption):	L1 L2 L3 L123-N 26,320 73,329 119,605 119,006 243 682 1,002 994 164 459 669 664 0 0 0 0 0
Nominal values:	Mains system: 3-phase 4-wire Wye Phase voltage: 230.00 V Phase-to-phase voltage: 400.00 V Frequency: 50.00 Hz Inverter power (3-p): 30.00 kW Insensitivity threshold: 300.00 W
Events limits:	Swells %Un: 10.00 Dips %Un: -10.00 Interruptions %Un: -95.00





Sonel Analysis Mobile



Mobile version of the program supports PQM-711 and PQM-710 power quality analyzers. It can be downloaded from the **www.sonel.com** website.



Standard accessories



3 x crocodile clip, black, 1 kV, 20 A WAKROBL20K01

2 x crocodile clip, red, 1 kV, 20 A WAKRORE20K02

AZ-3 power sup-



ply adapter (mains plug/banana inputs) WAADAAZ3



Straps for mounting on a pole - set – 1.2 m WAPOZOPAKPL









Crocodile clip, blue, 1 kV, 20 A WAKROBU20K02

Crocodile clip, yellow, 1 kV, 20 A WAKROYE20K02

Voltage adapter with M4/M6 thread - set 5 pcs WAADAM4M6

DIN rail mounting bracket with positioning catches

WAPOZUCH3

USB cable WAPRZUSB

Sonel Analysis software WAPROANALIZA4

AC-16 line splitter WAADAAC16







2 x fasteners and bands for mounting the analyzer

WAPOZUCH4



Factory calibration certificate





XL2 carrying case WAWALXL2







Optional accessories



F-1A flexible clamp (Φ=360 mm)

1.5 kA: WACEGF1A10KR WACEGF1A0KR 3 kA: 6 kA: WACEGF1A60KR

C-4A clamp

(Ø 52 mm)

1000 A AC

WACEGC4AOKR

C-7A clamp

WACEGC7AOKR

(Ø 24 mm)

100 A AC



F-2A flexible clamp (Φ=235 mm)

1.5 kA: WACEGF2A10KR WACEGF2A0KR 3 kA: 6 kA: WACEGF2A60KR



(Ø 39 mm) 1000 A AC/DC WACEGC5AOKR

L2 carrying case

Test clips with

WASONKGB1KPL

steel jaws (5 pcs)

for clamps

WAWALL2



WACEGF3AOKR 3 kA: 6 kA: WACEGF3A60KR

(Φ=120 mm)

F-3A flexible clamp

1.5 kA: WACEGF3A10KR



WACEGC6AOKR



black WAADAUMAGKBL **blue** WAADAUMAGKBU



Flat test clip (grip – banana socket) (5 pcs) WASONCGB1KPL



AGT-16T industrial socket adapter 16 A / 32 A WAADAAGT16T WAADAAGT32T



AGT-16C threephase socket adapter 16 A / 32 A (PEN)

WAADAAGT16C WAADAAGT32C











AGT-16P threephase socket

ASX-1 piercing

adapter (4 pcs)

WAADAPRZASX1KPL

adapter 16 A / 32 A WAADAAGT16P WAADAAGT32P

GSM repeater WAPOZANTREPEATER



Adapter for control terminals (5 pcs) WAADAPRZKPL1





WAPOZUCH5

AGT-63P threephase socket adapter 63 A

WAADAAGT63P



Calibration certificate with accreditation



		PQM-710	PQM-711
PQM-700	PQM-707		
Portable Class S analyzer for basic and long term analysis	Stand alone Class S mains network analyzer for fast diagnosis	Class A high accuracy mains network analyzer	Top class of mains network analyzers with transients capture

